What Are These Mutual Funds In My Investment Account?





Presented by:

Jackie Cummings Koski
BetterInvesting Board of Directors
Partner, Cincinnati Model Investment Club (CinMIC)

April 23, 2020 8:30pm-9:30pm Eastern Time

NON-PROFIT

VOLUNTEER BASED

MEMBER DRIVEN

We're all in this together

Money Smart Week events are cancelled due to COVID-19...

So we are bringing you "social distance" Financial Education.



April is Financial Literacy Month



DISCLAIMER

BetterInvesting is non-profit, volunteer based and member driven. The information contained in this presentation is for education and information purposes only, and does not constitute professional advice. The information provided is subjective and you should always do your own research before making decisions. While reasonable efforts are made to include accurate and up-to-date information, the creator makes no warranties or representations of any kind concerning the accuracy, timeliness or suitability of the information provided for any purpose. Validity of the content is not guaranteed and you are strongly urged to consult a professional or other authority in the appropriate field before acting on any of the content.



NON-PROFIT

VOLUNTEER BASED

MEMBER DRIVEN

#DSCLMR (In 140 Characters or Less)





This is 4 & purposes only.



specific advice is being given. U









may 10 or 20 the M Itlk abt



but it's yr 🕦 so alwys do yr own 🧃





decisions.

What we will cover:

- 1. Mutual Fund Basics
- 2. Common accounts you will see these funds in
- 3. How to know what Funds are in your investment accounts
- 4. The difference in an Index and Actively Managed Funds
- 5. What to look for in a Fund
- 6. How to find out what companies are in your Fund
- 7. How quickly your money can grow to \$1 million!



What is a Mutual Fund?



A basket of stocks or other investments





ETFs vs. Mutual Funds

- ETF stand for: Exchange Traded Fund
- ETFs are very similar to Index Mutual Funds
- Both are a basket of stocks or other investments
- ETFs can be purchased on the US exchanges throughout the day, just like a stock
- Mutual Funds can only be purchased at the closing price at the end of each day
- In employer-sponsored plans, you will probably have Mutual Funds and not ETFs



Where can these funds be found?

- 401(k), 403(b), 457 or other employer-sponsored plan
- Thrift Savings Plan (TSP, www.tsp.gov)
- Traditional IRA or Roth IRA
- 529 College Savings
- Health Savings Accounts (HSA)



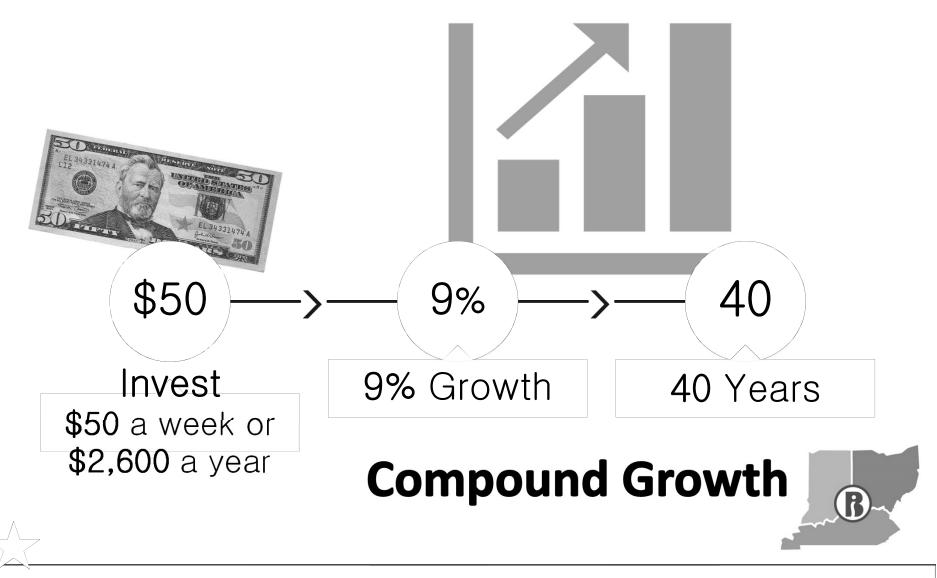


Employer-Sponsored Plans

- 401k, 403b, 457, TSP, HSA
- If your company offers a match, take it!
- Offers a lineup of Mutual Funds and/or ETFs
- Provides a Fund Fact Sheet for each offering
- Usually no trading fees, but limited offerings
- Look closely at expense ratios and fees in funds
- Required by law to disclose overall plan fees



Is it possible to become a Millionaire?





COMPOUND GROWTH!

> 11 **MEMBER DRIVEN NON-PROFIT VOLUNTEER BASED**

Target Date or Lifecycle Funds

The Easy Button



Automatically rebalances to maintain a set mix of stocks & bonds based on the date you plan to retire

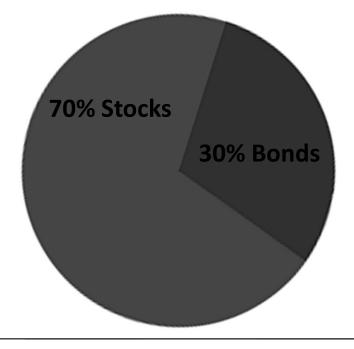


Target Date Funds - Example

Target Retirement 2030

This would be for a 50 year old that plans on retiring in in 10 years (at age 60)

Estimated split:





Things to look for in a Fund

- 1. Name
- 2. Ticker (if available)
- 3. Asset Class
- 4. Overall ratings/rankings (Morningstar & others)
- 5. 1, 3, 5 and 10 Year Performance
- 6. Expense Ratio (much lower fees now!)
- 7. Is there any upfront fees (load)
- 8. Top Holdings

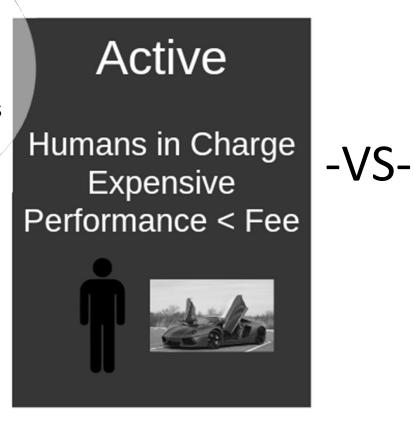


Actively Managed

Index Fund

\$17,000 More in fees

1.1% vs .10% fees Over 20 years



Passive

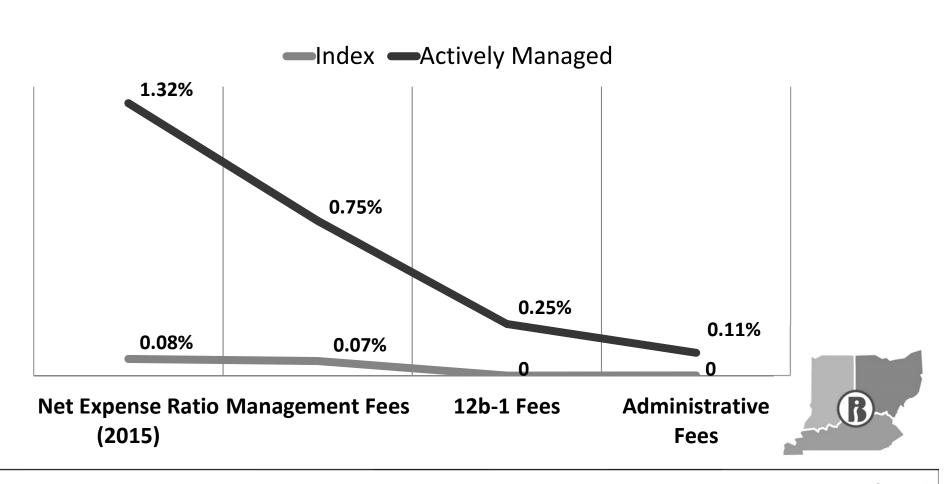
Markets in Charge
Cheap
Matches Index

In fact, studies show that over long periods, actively managed funds do not perform better than their passive (Index Funds) counterparts. The reason why has a lot to do with fees.



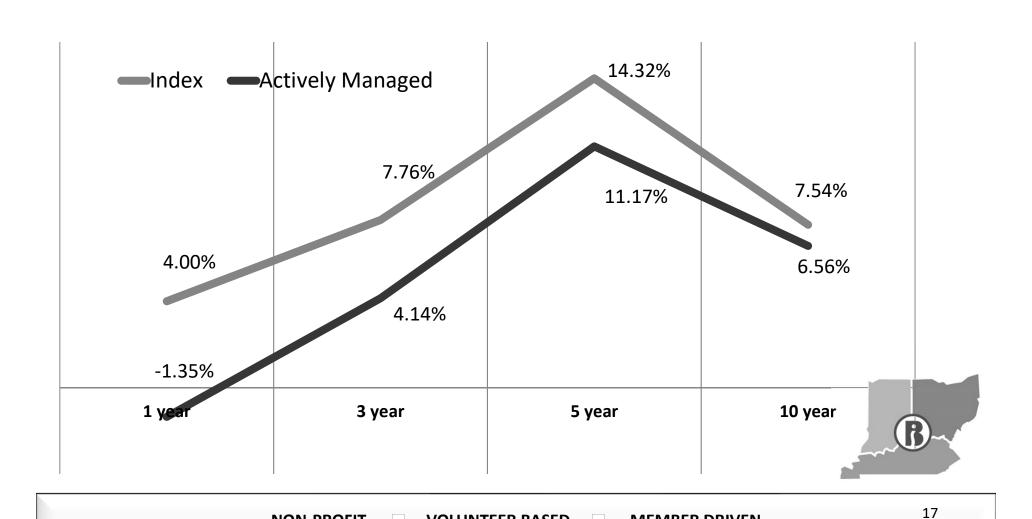
Comparison of 2 Similar Funds in my Account

EXEPENSES & FEES



Comparison of 2 Similar Funds in my Account

HISTORICAL PERFORMANCE



VOLUNTEER BASED

NON-PROFIT

MEMBER DRIVEN

In case you didn't catch all that...

The Passive Index Fund has:

- ✓ Better Past Performance
- ✓ Lower Expenses
- ✓ Lower Fees



Key Words of US Stocks Funds

- Large/Mid/Small Size Companies
- Equities
- Blend
- Growth
- Value
- Domestic



Key Words of Non-US Funds

- International
- Global
- Emerging Markets
- Developed Markets
- Non-US
- Foreign



Key Words for other Categories

- Alternative
- Sector
- Target Date/Lifecycle/Lifepath
- Bonds
- Fixed Income
- Money Market



A typical list of funds in your account

Investment Name	Ticker	Asset Class
Schwab Target 2040 Index Fund I	SWYGX	Large Blend
Schwab Target 2050 Index Fund I	SWYMX	Large Blend
Schwab Target 2060 Index Fund I	SWYNX	Large Blend
Vanguard Equity-Income - A †	VEIRX	Large Cap Value
Vanguard Extended Market †	VEXAX	Small Cap Growth
Vanguard Healthcare †	VGHAX	Alternative Blend
Vanguard Mid Cap Index - A †	VIMAX	Mid Cap Blend
Vanguard REIT +	VGSLX	Alternative Blend
Vanguard S&P 500 Index - A †	VFIAX	Indexed
Vanguard Small Cap Index - A †	VSMAX	Indexed
Vanguard Total Stock Market †	VTSAX	Large Cap Blend
Vanguard Treasury Money Market	VUSXX	Money Market



Fund Fact Sheet

 A quick reference summary of the key information about a fund (typically one page)

 Includes: Expense Ratio, Risk Level, Asset Class, Category, Top Holdings, Past Performance, etc.

 Should be available within your account fund listings (usually it's as simple as clicking a link)



Vanguard Total Stock Mkt Idx Adm VTSAX



Morningstar Analyst Rating™



03/14/2019

Overall Morningstar Rating is based on risk-adjusted returns, derived from a weighted average of the three-, five-, and 10-year (if applicable) Morningstar metrics. Morningstar Analyst Rating is a subjective evaluation performed by mutual fund analysts of Morningstar, Inc. and based on five pillars: Process, Performance, Peo and Price.

For more information about this report, see Data Definitions and Disclosure links: Data Definitions | Disclosure | 🖶 Print

Snapshot Portfolio Performance Operations Ratings & Risk Tax 🕒 Filings

*72.16 **1**-Day Total Return

USD | NAV as of 18 Apr 2019 | 1-Day Return as of 18 Apr 2019

TTM Yield Load 1.93% None

Total Assets \$ 772.7 bil Expenses Fee Level Low

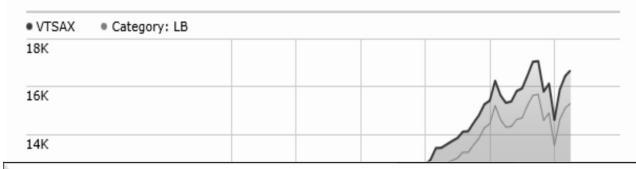
Turnover Status 3% Open

Investment Style

H Large Blend

30-Day SEC Yield 1.88% Category Large Blend

Growth of 10K VTSAX



Overall Morningstar Risk Measures VTS



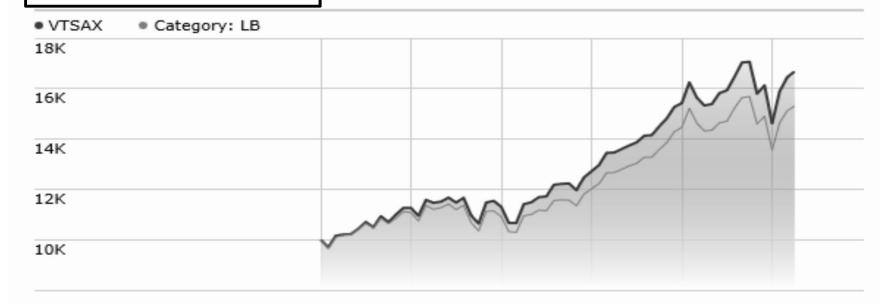
NON-PROFIT

VOLUNTEER BASED

MEMBER DRIVEN

24

Growth of 10K VTSAX



Performance VTSAX

						_
	YTD	1 Yr	3 Үг *	5 Yr ³	10 Yr *	Since Inception
Growth of 10,000	11,404	10,880	14,625	16,350	44,310	_
Fund	14.04	8.80	13.51	10.33	16.05	6.68
+/- S&P 500 TR USD	0.39	-0.70	0.00	-0.58	0.13	-2.38
+/- Category	1.10	1.90	1.67	1.42	1.51	38.29
% Rank in Cat	_	37	15	27	10	_
# of Funds in Cat	1,481	1,412	1,218	1,081	810	_

25

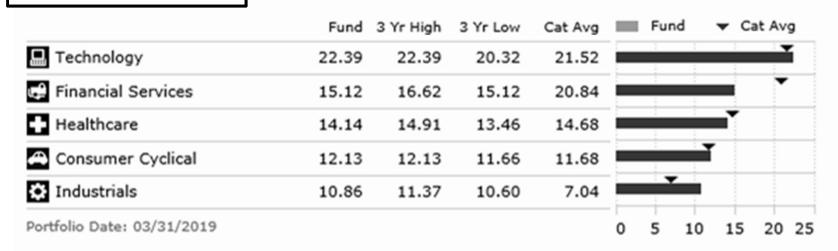
Top Holdings VTSAX

	Weight %	Last Price	Day Chg %	52-Week Range
⊕ Microsoft Corp	3.17 1	23.37 USD	1.31 🛧	90.28 - 123.52
⊕ Apple Inc	2.82 2	03.86 USD	0.36 ↑	142.00 - 233.47
⊕ Amazon.com Inc	2.60	1861.69 USD	-0.17 ↓1	307.00 - 2050.50
⊕ Facebook Inc A	1.39 1	78.28 USD	-0.28 ↓	123.02 - 218.62
⊕ Berkshire Hathaway Inc B	1.33 2	09.99 USD	-0.18 ↓	184.75 - 224.07
% Assets in Top 5 Holdings	11.32			
0 Y 0 D >/ N D(-):-				

[⊕] Increase ⊕ Decrease ★ New to Portfolio

Portfolio Date :03/31/2019, Price data delayed 15 ~ 30 minutes

Top Sectors VTSAX






More Resources & Education:

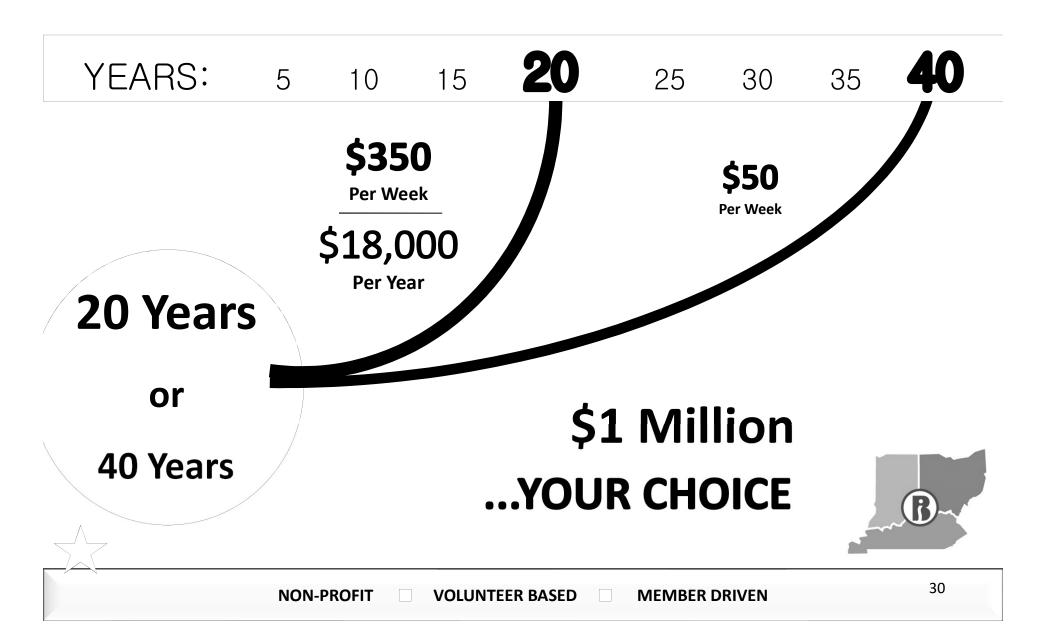
- Your employer or account provider
- Fund Company Website
- Morningstar
- FINRA Fund Analyzer
- Google Finance
- Yahoo Finance
- Value Line (free through most Libraries)



Choosing the Right Funds Could Mean...



Now... Imagine if you could cut that time in Half!



Additional Resources for COVID-19 & your Finances

Protecting your finances during the Coronavirus Pandemic:

www.consumerfinance.gov/coronavirus/

"Investing in Turbulent Times", Presented by Doug Gerlach:

www.betterinvesting.org

Direct Link: https://bit.ly/2U4bkhP



Learn more about BetterInvesting OKI Chapter

www.BetterInvesting.org/okitri

Meetings will be virtual only until further notice



Cincinnati Model Investment Club (CinMIC)

Meets at West Chester Library and online 3rd Saturday of each month, 9:45am-11:45am *Meetings are free and open to the public (online and in person)*



Dayton Model Investment Club (DayMIC)

Meets at Beavercreek Fire House and online

2nd Tuesday of each month, 7pm-9pm

Meetings are free and open to the public (online and in person)



A link to this recorded session will be available within 2 days at: https://www.betterinvesting.org/chapters/oki-tri-state/news-articles



BetterInvesting.org/InvestBetter SSGPLUS <u>6</u> 6 0 0 0 88 **Support BetterInvesting** Go to smile.amazon.com When you shop at smile.amazon.com, Amazon Donates (At No Cost to You) amazonsmile Recent Quarterly Figures scc ? All Contributions Support BetterInvesting Member Programs Lateral Quarter Year Ago Quarter Percentage Change **Sample Our** Resources Come On In Helphon EPS (5) % Pre-Tax Proft on Sales % Own To Centur 00% 00% 00% 00% 00% 00% 00% 00% 00%

NON-PROFIT

VOLUNTEER BASED

MEMBER DRIVEN