**Back to Basics Oklahoma Chapter EduFest 2023** 



# TOOLS FOR THE SSG® CORESSG & SSGPLUS

Suzi Artzberger Director, Online Tools, IT & Data


#### **Disclaimer**

- The information in this presentation is for educational purposes only and is not intended to be a recommendation to purchase or sell any of the stocks, mutual funds, or other securities that may be referenced. The securities of companies referenced or featured in the seminar materials are for illustrative purposes only and are not to be considered endorsed or recommended for purchase or sale by BetterInvesting™ / National Association of Investors™. The views expressed are those of the instructors, commentators, guests and participants, as the case may be, and do not necessarily represent those of BetterInvesting. Investors should conduct their own review and analysis of any company of interest before making an investment decision.
- Securities discussed may be held by the instructors in their own personal portfolios or in those of their clients. BetterInvesting presenters and volunteers are held to a strict code of conduct that precludes benefitting financially from educational presentations or public activities via any BetterInvesting programs, events and/or educational sessions in which they participate. Any violation is strictly prohibited and should be reported to the CEO of BetterInvesting or the Director of Chapter Relations.
- This presentation may contain images of websites and products or services not endorsed by BetterInvesting. The presenter is not endorsing or promoting the use of these websites, products or services.
- National Association of Investors<sup>™</sup>, BetterInvesting<sup>™</sup> and the BetterInvesting<sup>™</sup> Icon are trademarks/registered trademarks. All rights reserved. © 2023 BetterInvesting<sup>™</sup>.

## Today's Session:

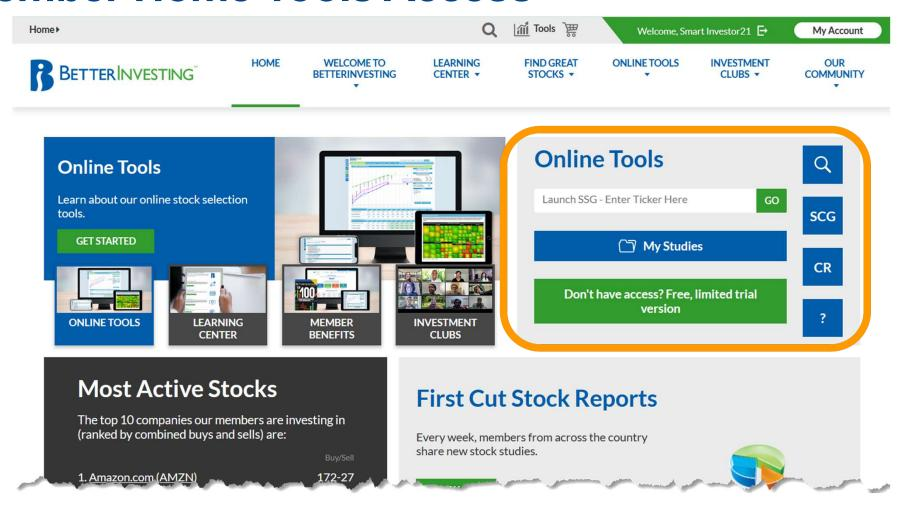
- 1. Review the CoreSSG
- 2. Differences between the CoreSSG and SSGPlus
- Review the SSGPlus tool and features

#### **CoreSSG Quick Start Guide**



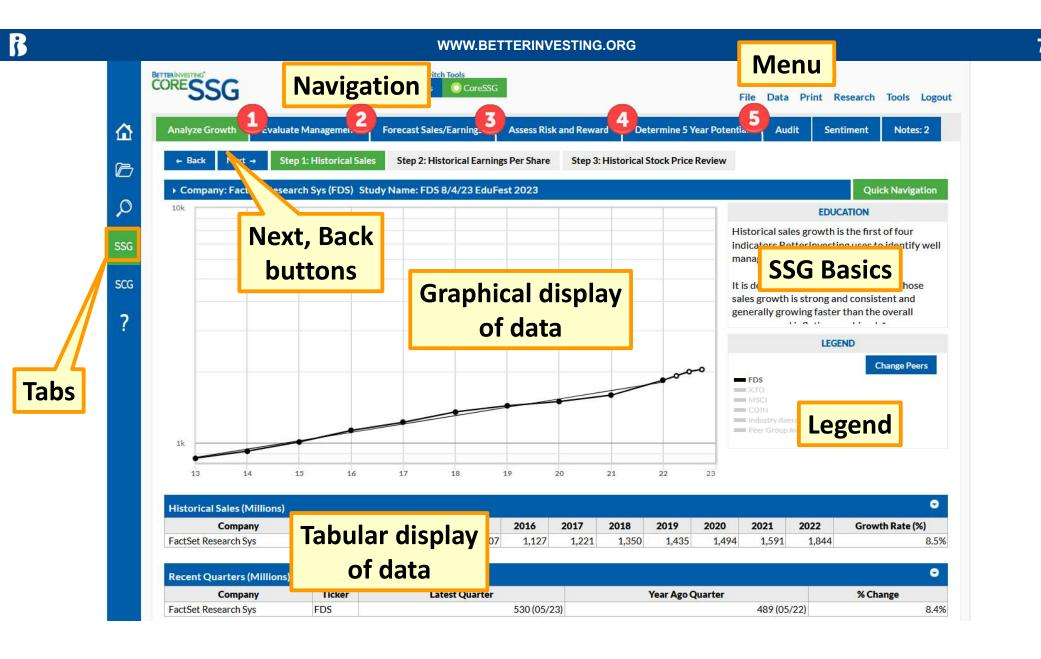
- Step-by-step guide to navigating the CoreSSG stock selection tool
- Basic CoreSSG functionality in sixteen easy steps
- Available on the Help & Information Tab

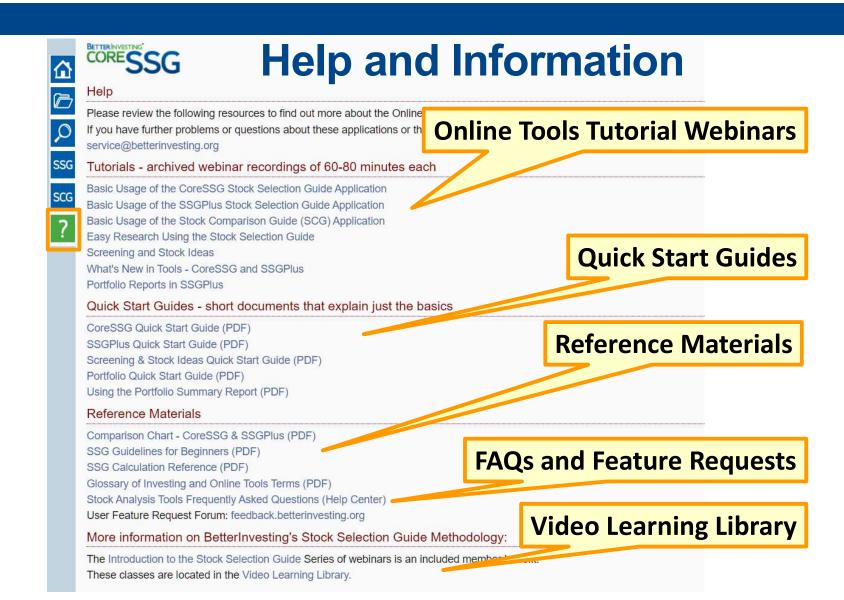
#### **Member Home Tools Access**



6









| Key Features             | CORESSG  | SSGPLUS   |
|--------------------------|--|---|
| Supported OS's           | Win, Mac, iOS, Android                               | Win, Mac, iOS, Android                                  |
| Supported Devices        | Computer, mobile devices                             | Computer, mobile devices                                |
| Application delivery     | Cloud (online)                                       | Cloud (online)  |
| Workflow                 | Step-by-Step   | 2 Page SSG  |
| Graphs                   | 11 data items  | 21 data items   |
| Peer Comparison          | Yes  | Yes   |
| Bank Analysis Features   | No   | Yes   |
| Integrated Stock Data    | Yes  | Yes   |
| Ticker Heat Map          | No   | Yes   |
| Portfolios               | Yes – 1 report                                       | Yes – 4 reports   |
| Quarterly Data (PERT-A)  | No   | Yes – data & graph                                      |
| Pre-Defined Screens      | 2  | 5   |
| Total Screening Criteria | 5  | 13  |
| Stock Comparison Guide   | Yes – with graphs                                    | Yes – with graphs                                       |
| Pricing                  | \$120/year (includes BI membership, data & benefits) | \$145/year (includes BI<br>membership, data & benefits) |

# Remember...

Same SSGMethodologySAME RESULTS

#### **SSGPlus Quick Start Guide**





- Eight Easy Steps to Basic SSGPlus Functionality
- Available on the Help & Information Tab





CoreSSG and SSGPlus Tools

### Suzi Artzberger

Director – Online Tools, Information Technology and Data suzia@betterinvesting.org