Back to Basics Oklahoma Chapter EduFest 2023

SCREENING & STOCK IDEAS

Suzi Artzberger Director, Online Tools, IT & Data



August 19, 2023

ß

Disclaimer

- The information in this presentation is for educational purposes only and is not intended to be a
 recommendation to purchase or sell any of the stocks, mutual funds, or other securities that may be
 referenced. The securities of companies referenced or featured in the seminar materials are for illustrative
 purposes only and are not to be considered endorsed or recommended for purchase or sale by
 BetterInvesting[™] / National Association of Investors[™]. The views expressed are those of the instructors,
 commentators, guests and participants, as the case may be, and do not necessarily represent those of
 BetterInvesting. Investors should conduct their own review and analysis of any company of interest before
 making an investment decision.
- Securities discussed may be held by the instructors in their own personal portfolios or in those of their clients. BetterInvesting presenters and volunteers are held to a strict code of conduct that precludes benefitting financially from educational presentations or public activities via any BetterInvesting programs, events and/or educational sessions in which they participate. Any violation is strictly prohibited and should be reported to the CEO of BetterInvesting or the Director of Chapter Relations.
- This presentation may contain images of websites and products or services not endorsed by BetterInvesting. The presenter is not endorsing or promoting the use of these websites, products or services.
- National Association of Investors[™], BetterInvesting[™] and the BetterInvesting[™] Icon are trademarks/registered trademarks. All rights reserved. © 2023 BetterInvesting[™].

Today's Session:

- 1. Explore CoreSSG screener
- 2. Explore SSGPlus screener
- 3. Explore Stock Ideas from other features of your BI membership



3

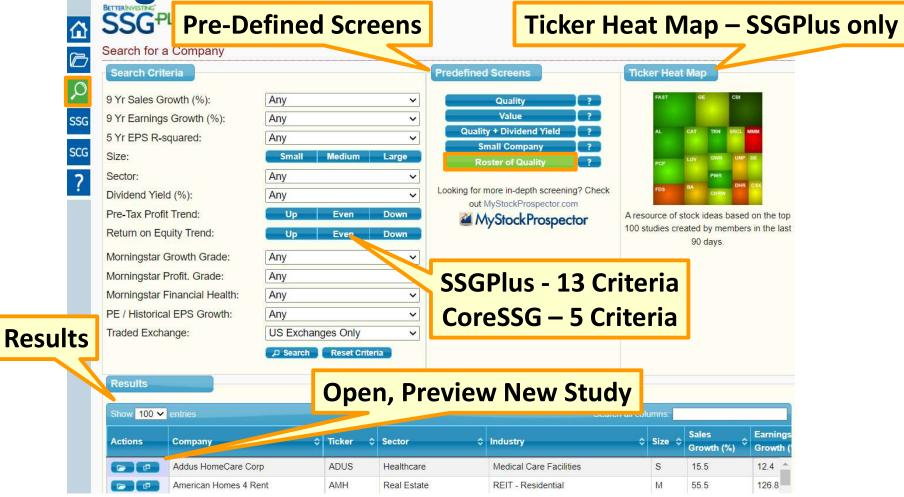
Key Research Areas

- Finding a company Screening, Ticker Heat Map, BI website, free screening tools
- Company Profile
- Peer Research
- Fundamental data
- Growth drivers
- Sales & Earnings Estimates
- P/E ranges

Screening & Stock Ideas - CoreSSG

<u>☆</u> ⊘	Search for a	a Company		Pre-Defined Screens								
ر SSG	9 Yr Sales G 9 Yr Earning	rowth (%):	Any Any	~		uality alue						
scg	Size: Sector: Traded Exch		Small Med Any US Exchanges Only	ium Larg	Looking for more in MyStoc	-depth screen kProspector.	com	Filtered List				
	CoreS	SG – 5 Criteria	P Search Reset Cr			ed Compani r Filtered Lis						
	Results	entries			Searc	h all columns	Sales	Exercised				
	Actions	Company Adobe Inc Align Technology Inc	ADBE	Sector Technology Healthcare	Open, Preview	w Ne	- Managera	Earnings th (26.3				
		Align Properties Real Estate Investm	ent Trust AP.UN.TO	Real Estate	REIT - Office	S	11.9	16				

Screening & Stock Ideas - SSGPlus



Search & See Results

Morningstar Growth Grade: Morningstar Profit Grade: Morningstar Finner Vealth: PE / Historical D Traded Exchange:		Any ~ Any ~ Any ~ Any ~ US Exchanges Only ~ Ø Search Reset Criteria			red List Show Filtered Clear I	I Companies ? Filtered List		90	days.	
Results	entries			_		Sea	search all col		ts	
Actions	Company		ticker	\$	Sector 🗘	Industry		Size \$	Sales Growth (%)	≎ Ear Gro
	ACI Worldwide Inc		ACIW		Technology	Software - Application		М	12.8	^
	Adobe Inc		ADBE	Technology Software - Application				M	10.6	
	A gilveve Inc		AGYS		Technology	Software - Application	Application S		-20.9	
P	AGM Group Holdings I	nc	АСМН		Technology	Software Application		c	62.9	
	Akamai Technologies In	าด	AKAM		Technolog	Company	Data	Pre	view	
c	Alarm.com Holdings Inc			M Technolog			2 4 64			
6	Alight Inc				Technology	Software - Application		M	825.1	
	Allscripts Healthcare Solutions Inc				Technology	Software - Application		М	54.4	
	Alteryx Inc		AYX		Technology	Software - Application		S	59.9	
<	And an Densil Inc.				T b 1	0-4		-	40.0	>
	Company		Ticker	-	Sector	Application		Size	Sales Growth	Eai

Screening Results

ß

100 ~							Sea	arch all col	umns:			Scr	oll B	ar	
5	Company 🗘	🗘 Ticker 🗘	Sector	\$	Industry		\$	Size 🗘	Sales Growth (%) ♀	Earnings Growth (%)	≎ EF	7/		- 1	Sorting Options
æ	LGI Homes Inc	LGIH	Consumer Cyclica	al	Residential Const	ruction		М	46.3	45.6	÷				Options
æ	Medifast Inc	MED	Consumer Cyclica	al	Personal Services	S		М	17.3	30.6				L	
e)	M/I Homes Inc	MHO	Consumer Cyclica	al	Residential Const	ruction		М	17.8	25.7					
ē	M.D.C. Holdings Inc	MDC	Consumer Cyclica	al	Residential Const	ruction		М	15.7	10					
æ	MarineMax Inc	HZO	Consumer Cyclica	al	Specialty Retail			М	15.5	15.4				_//	
æ	Meritage Homes Corp	MTH	Consumer Cyclica	Materials Lumber & Wood F		Residential Construction		М	15	20					
æ	UFP Industries Inc	UFPI	Basic Materials			Production	n	М	1	33	earch	all columns:]
æ	MYR Group Inc	MYRG	Industrials			Engineering & Construction		М	12.8	11.6	ent o	Growth	Profit.	Financial	Scroll B
æ	Western Alliance Bancorp	WAL	Financial Services	5	Banks - Regional			M	21	25.7		Grade	Grade	Health	
	Maratakia Davida Ovatana Jar		T		O			ka 👘	20.2	20.0	• •	В	А	С	î 7/
	Company	Ticker	Sector		Industry			M	Sales Growth	Earnings G	rov Ef	A	A	B	
a 1 to 1	5 of 15 entries (filtered from											B	В	C	
g 1 to 1.	o or 15 entries (intered from	0	- Freed Canadia	It - Datail			45.5		First Previous			B	B	C	
		Consumer Cyc		Ity Retail		M	15.5		45.4	0.91	5	B	B	C	
		Consumer Cyc Basic Material			nstruction d Production	M	15 14.3		20	0.97	3.7	B	B	C	
F	iltering	Industrials				M	14.3		33 11.6	0.9	7.5	B	B	B	
		Financial Serv			& Construction M		12.8		25.7	0.99	8.3	В	С	D	
С	ptions	Financial Serv		- Regiona		M	21		20.7	0.9	8.3	B	0		•
_														Financial H€	-

8

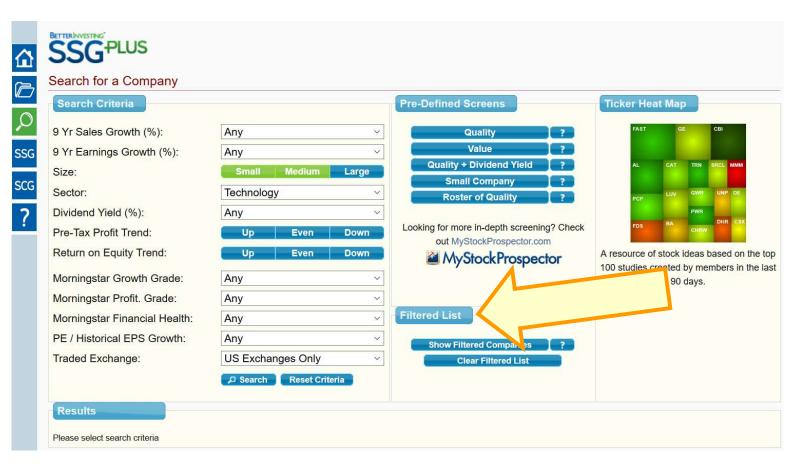
100 •	✓ entries	1k		arch	all columns:		
tions	Company				≎ Size ≎	Sales Growth (%) ≎	Earnings Growth (%
- @	Adobe Inc				L	14.6	30
æ	AllianceBernstein Holding L	100			S	250. <mark>1</mark>	<mark>51.5</mark>
0	Ameris Bancorp				S	21	73.2
@	Berry Global Group Inc				L	10.7	115.6
ø	Comfort Systems USA Inc	10			М	8.7	68
e	D.R. Horton Inc	10			L	21.2	27.6
æ	Domino's Pizza Inc				М	10.3	24
ø	Educational Development (S	24.1	27.8
٥	Enghouse Systems Ltd	1			S	17.1	20.8
p	First Foundation Inc		11 12 13 14 15 16 17 18 19 20 21		S	25.2	21.5
							×
	Company		High/Low - Sales - Current Price		Size	Sales Growth	Earnings



Show 100 N	entries				arch all	columns:		
Actions	Company	1k		Description: Adobe provides content creation, document management, and digital marketing and advertising software and services to creative	\$	Size 🗘	Sales Growth (%) ≎	Earnings Growth (%
r (P	Adobe Inc		• • •	professionals and marketers for creating, managing, delivering, measuring, optimizing and engaging with compelling content multiple operating systems,		L	14.6	30
c (0	AllianceBernstein Holding L	100				S	250.1	51.5
r (P	Ameris Bancorp			devices and media. The company operates with three		S	21	73.2
e (e	Berry Global Group Inc			segments: digital media content creation, digital experience for marketing solutions, and publishing for		L	10.7	115.6
e (Comfort Systems USA Inc	10	•	legacy products (less than 5% of revenue).		М	8.7	68
e (e	D.R. Horton Inc	10		Sector/Industry: Technology/Software -		L	21.2	27.6
e (e	Domino's Pizza Inc			Morningstar Financial Health Grade: A		М	10.3	24
e (🖻	Educational Development (-				S	24.1	27.8
r (🖉	Enghouse Systems Ltd	1				S	17.1	20.8
e (e	First Foundation Inc		11 12 13	14 15 16 17 18 19 20 21		S	25.2	21.5
) E
	Company		High/Low	- Sales - Earnings - Current Price	1	Size	Sales Growth	Earnings



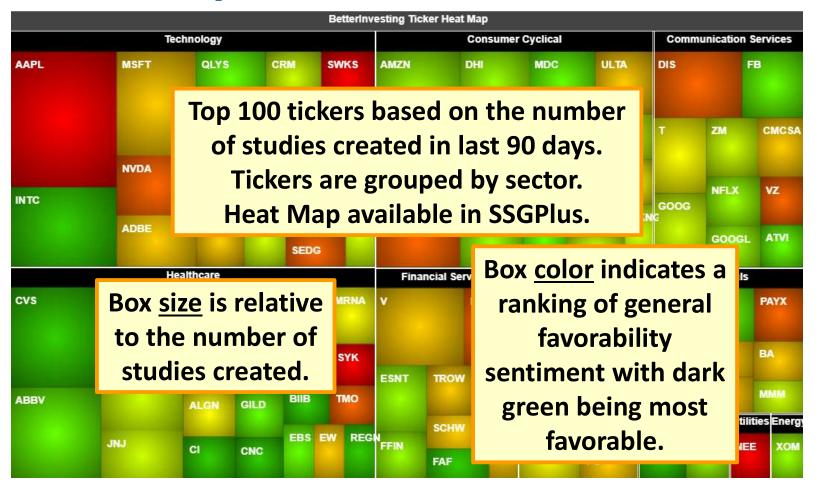
'Filtered List' – CoreSSG & SSGPlus



'Filtered List' – CoreSSG & SSGPlus




Ticker Heat Map



Data as of: 12/17/20

Ticker Heat Map

All stocks are 'ranked' by color in comparison to the other stocks

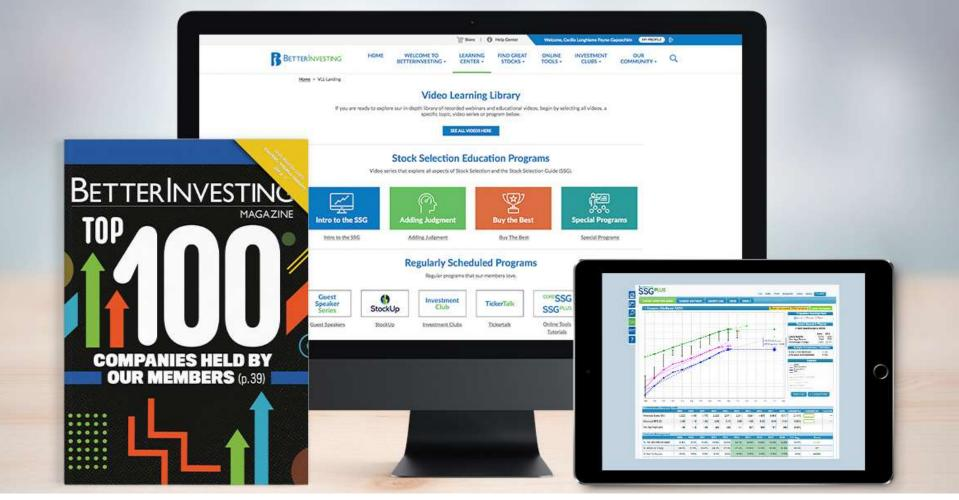


- All colors will be present when stocks are ranked
- Red DOES NOT mean 'sell', Green DOES NOT mean 'buy'
- There will always be a dark green and dark red stock on the chart.

Ticker Heat Map

	Те	chnology			-	Consume	er Cyclical			
AAPL	MSFT	QLYS	CRM	SWKS	AMZN	DHI	MDC		ULTA	
		AMD	QLYS - Qualys	Inc						
		S 	Sector: Techno ndustry: Softw	are - Infrast				T	TSCO	
	NVDA	ANET	Historical Sales Historical EPS	Growth Rat				NKE	ETSY	
INTC			Studies Create						(and the second s	
	ADRE	60	OLED FLT	AM		LOW	LGIH	MLR	DKI	
	Hove	er mouse Click			nore info w study.	rmation.		MED		

Tour the Website Live



Stock Ideas

- Online Stock Tools Suite Stock Screener
- Ticker Heat Map
- TickerTalk '5 in 5' Stock Ideas
- First Cut BI Weekly email or website
- BetterInvesting Magazine mailed or website
- Free & Paid Screening Sites:
 - FinViz.com
 - Value Line
 - Seeking Alpha
 - Wall Street Zen

Question and Comments

Screening & Stock Ideas

Suzi Artzberger

Director – Online Tools, Information Technology and Data <u>suzia@betterinvesting.org</u>